PREDICT THE YIELD OF CROP USING LSTM AND ANN

Dr. Sheik YousufT¹, Dr. Rasina Begum B², Nagajothirajan K³ and Dr. Selvaperumal S⁴

¹Professor, Department of Computer Science and Engineering, Mohamed Sathak Engineering, College, Kilakarai, Tamil Nadu 623806. India. ²AssociateProfessor, Department of Computer Science and Engineering, Mohamed Sathak Engineering College,

³PG Student, Department of Computer Science and Engineering, Mohamed Sathak Engineering College, Kilakarai, Tamil Nadu 623806. India.

Kilakarai, Tamil Nadu 623806. India.

⁴Professor, Department of Electrical and Electronics Engineering, Mohamed Sathak Engineering College, Kilakarai, Tamil Nadu 623806. India.

Abstract: Foreseeing crop yield considering the organic, soil, water and procure limits has been a potential examination point. Huge learning-based models are widely used to eliminate enormous yield highlights for presumption. At any rate these frameworks could conclude the yield figure issue there exist the going with needs: Inappropriate to make a direct non-straight or straight planning between the crude information and harvest yield values; also, the presentation of those models fundamentally depends upon the possibility of the confined elements. Huge assistance learning provides guidance and inspiration for the as of late referred to lacks. Joining the mental boldness of help learning and huge learning, critical assistance learning makes a total harvest yield guess system that can plan the crude information to the yield suspicion values. The proposed work builds a Huge Excess Q-Affiliation model which is a Broken Frontal cortex Affiliation critical learning assessment over the Q-Learning support learning calculation to compute the gather yield. The continuously stacked layers of Dull Frontal cortex network is managed by as far as possible. The Q-learning network develops an accumulate yield guess climate considering as far as possible. A straight layer maps the Intermittent Brain Affiliation yield values to the Q-values. The assistance learning master consolidates a blend of parametric highlights with the limit that help with foreseeing crop yield. At long last, the master gets a total score for the activities performed by confining the botch and developing the speculation exactness. The proposed model really predicts the accumulate yield beating existing modelsby saving the essential information dispersal.

Key Words: Agriculture, Crop Prediction, Machine Learning, Deep Learning, SVM, LSTM, RNN

I. INTRODUCTION

Horticulture is the one among the significant area important to society since a huge part of food is delivered by them. At present, numerous nations actually experience hunger as a result of the shortage or nonappearance of food with a developing populace. Extending food creation is a convincing interaction to demolish starvation. Creating food security[2][3] and declining hunger by 2030 are useful basic targets for the Unified Countries. Subsequently crop insurance; land appraisal and harvest yield expectation are of more impressive importance to worldwide food creation. Further, AI looks like an umbrella that holds different critical techniques[10] and procedures. On noticing the most unmistakable models in agribusiness, we can see the usage of fake and profound brain organizations. Profound learning is a subgroup of AI that can decide results from shifting plans of crude information. Profound learning calculations, for instance, can foster a likelihood model by requiring 10 years of field information and giving experiences about crop execution under different climatic circumstances. Information researchers use different AI calculations to get significant bits of knowledge from the accessible data. One more captivating area of computerized reasoning is support learning. These can be inspected as a fundamental class of calculations that can be used for smoothing out rationale for dynamic programming. Support learning is the readiness of AI models to go with choice groupings .The specialist figures out how to achieve an objective in a vague, possibly complex climate. In light of the specialist's activity, the climate rewards it. This situation portrays the machine as the specialist and its environmental elements as the climate.One of the benefits of using ML approaches for plant breeders, pathologists, physiologists, and biologists is the prospect to search large datasets to discover patterns and govern discovery by simultaneously looking at a combination of factors instead of analyzing each feature (trait) individually[5][9].

The improvements in the field of information science, sensor [1] innovation and AI have raised expects the ranchers to view as better and compelling approaches to working on the creations. Different AI (ML) models have proactively been investigated in various fields of horticulture like in crop yield forecast and in evaluating the impact of different climatic elements andhorticultural practices on by and large creation of the yield (Jain et al., 2019; Majumder et al.

2018). Crop yield forecast is a multi-layered study comprising of different natured controlled and uncontrolled elements. The uncontrolled factors incorporate climatic elements (temperature, mugginess, wind speed) and soil qualities (soil ph, soil surface) though controlled factors involve different homestead rehearses took on by ranchers, for example, choosing the kind of seedzfurthermore, composts to be utilized, recurrence of water systems done on the field and other such choices taken during the harvest development. These variables display nonlinear[6] relationship among themselves and with the harvest yield and stress the need of methods, which can anticipate with accuracy in spite of such perplexing ways of behaving being engaged with the review. Fake Brain Organization (ANN), one of the AI models, have intrinsic ability of managing such nonlinear ways of behaving and accordingly have turned into the essential decision of numerous scientists for the review. The outcomes acquired in different examinations have demonstrated the way that brain networks have an extremely encouraging future in the field of yield forecast.

II. RELATED WORK

2.1. Dataset Description:

We gathered the precipitation information from 1901 to 2020 and the harvest yield information of paddy, maize, ragi, sugarcane, and cotton from the Indian government site. Moreover, the metrological information from the Indian metrological division site was consolidated From 1901 to 2000 as the preparation information physically gathered the complete harvest yield yearly creation from the neighborhood horticultural divisions and from 2001 to 2020 as the testing information from the Andhra Pradesh government sites and the Indian government farming sites. The harvest yield dataset comprises of 25,515 lines and the quantity of highlights in the dataset is 26. Table 2.1 arranges the elements utilized in this examination.

Index	temperature	humidity	ph	rainfall	label
0	0.8797	82.0027	6.50299	202.936	rice
1	1.7705	80.3196	7.0381	226.656	rice
2	3.0045	82.3208	7.84021	263.964	rice
3	6.4911	80.1584	6.9804	242.864	rice
4	0.1302	81.6049	7.62847	262.717	rice
5	3.058	83.3701	7.07345	251.055	rice
6	2.7088	82.6394	5.70081	271.325	rice
7	0.2777	82.8941	5.71863	241.974	rice
8	4.5159	83.5352	6.68535	230.446	rice
9	3.224	83.0332	6.33625	221.209	rice
10	6.5272	81.4175	5.38617	264.615	rice
11	3.979	81.4506	7.50283	250.083	rice
12	6.8008	80.8868	5.10868	284.436	rice
13	4.015	82.0569	6.98435	185.277	rice

Table 2.1 Dataset

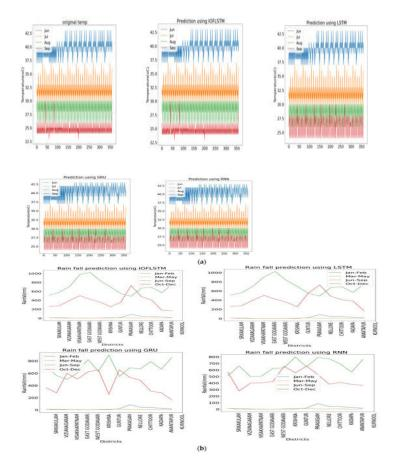


Fig 2.1. Temperature and rainfall prediction for the year 2021 (a) Temperature and (b) Rainfall

In fig 2.1, The most extreme temperature changes from 30.1 °C to 45.4 °C, the base temperature shifts from 19 °C to 32.5 °C, the breeze speed differs from 12 km/h to 21 km/h, and the general moistness fluctuates from 52 to 79, and the sun powered radiation[4] differs from 8.1 to 10.9. The precipitation shifts from 0.2 mm to 7 mm.

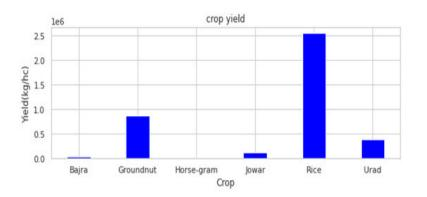


Fig 2.2 Crop yield data

Fig 2.2 shows the significant harvests that were developed in India and their yields in the year 2000. Rice is one of the significant harvests developed in India. State-based measurements were gathered from the rural divisions and from the Indian government agrarian sites. The yielded information was accounted for in units of kg per hectare.

2.2. Predictive Modeling

In light of the distinctions in precipitation, we utilized prescient demonstrating to estimate the Kharif crop yield for the year 2021. The element choice was performed on the properties by joining the precipitation information with the harvest yield information. As the Kharif crop predominantly relies upon the data on precipitation, this concentrate just involved information from June to September as the preparation information to do demonstrate preparing. Accordingly, climate information is assisting with giving contribution to prepare the model and harvest yield information as anticipated results.

2.3. Padding and Optimization

The imported information might comprise of unfilled information. To supplement the deficient measures, the "-1" it was utilized to cushion strategy. Streamlining agents limit the mistake by refreshing the weight boundaries and diminishing the preparation time. An enhancer is a calculation or a capability that changes the properties of the profound learning models, for example, learning rate and loads to decrease the blunder. Inclination plunge is a first-request

streamlining calculation, and it is subject to the first-request derivate of the blunder capability of the profound learning model. Enhancers figure out how to change the loads to limit the mistake.

2.4. Existing Models with LSTM Model

The Q-learning network develops a harvest yield expectation climate in view of the information boundaries.

2.4.1. Convolution Neural Network (CNN)

CNN includes three layers; in particular, convolution, pooling, and completely associated ones, and this model naturally distinguishes unmistakably. The term convolution addresses the numerical capability of convolution, i.e., a direct activity where two capabilities are duplicated to get the third capability. The pooling layer lessens computational expenses by diminishing the size of the convolved include map. The completely associated layer predicts the class in light of extricated highlights and the convolution cycle yield.

2.4.2. Recurrent Neural Network (RNN)

RNN saves the result of a particular layer and feeds it back to the contribution of one more to foresee the consequence of the layer. It can retain the past contributions because of its interior memory. RNN has a disappearing slope and detonating inclination issues.

2.4.3. Gated Recurrent Unit (GRU)

GRU utilizes doors to control the progression of data. It keeps two doors considered reset and update where the reset entryway contains the memorable data and the update entryway decides future information in light of past data.

2.4.4. Long Short-Term Memory (LSTM)

LSTM is an extraordinary sort of RNN and can learn long-lasting conditions. The standard LSTM comprises of three doors, and these entryways are liable for directing the data and passing that data to the following unit. The neglect esteem either fails to remember all that or doesn't fail to remember the data in light of the upsides of the neglect entryway (i.e., the neglect door fails to remember everything assuming the worth is zero, and nothing in the event that the worth is one). The information door controls the new data to add the following cell state, and it works in two sections. The initial segment of the info entryway is the sigmoid layer, which controls the result esteem put away in the cell state. The info entryway's subsequent part is the Tanh layer, and it makes a vector of new component values put away in the cell state. The result doors yield the

refreshed cell state data. Through the doors' construction, the measurements[7][8] execute specifically and are given through to refresh and hold the authentic insights and update the phone state[7]. LSTM thinks about the past authentic qualities, breaks down the current obscure examples by changing itself as per the total examples, and makes future conjectures ahead. The usefulness of LSTM is introduced in Fig 2.3.

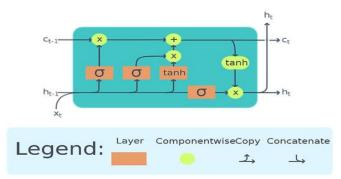


Fig 2.3 The LSTM functionality representation.

A LSTM cell, ht–1, is the past memory result, and ct is the ongoing memory yield. LSTM cell is made sense of as:

It works out the ongoing memory (cgt), the weight network (wtCg), and the predisposition is the (bscg).

 $cgt = Tahn(wtCg \times [hdcg-1,xCg] + bscg)(1)$

The info door deals with the update of the ongoing memory input information to the worth of the memory cell, the weight network (wtig), and the predisposition (bsig) and the sigmoid capability. The info door is determined as:

 $igt = \sigma(wtig \times [hdig-1,xig] + bsig)$ (2)

The neglect door controls the update of the past memory information to the worth of the memory cell, the weight lattice (wtf), and the inclination (bsfg) and is the sigmoid capability. The neglect entryway is determined as:

 $fgt = wtfwtfg \times [hdfgpedicle] + bsfg)(3)$

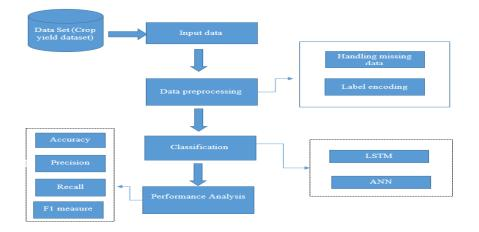
lct-1 is the last LSTM cell esteem, and the ongoing memory cell can be determined as:

 $\operatorname{cut} = \operatorname{fit} \times \operatorname{lct} - 1 + \operatorname{cgt} (4)$

2.5. Proposed Approach

This examination proposes an upgraded enhanced capability, i.e., a Better Improvement Capability (IOF), to decrease the mistake in crop yield forecast. The flowchart show of the current review is introduced in Fig 3.

In this review, time series anticipating assists with gauging future harvest yield. LSTM thinks about the past authentic qualities, investigates new examples by directing itself as per the total examples, and makes further forecasts. This study proposes an upgraded advancement capability, i.e., a Superior Improvement Capability (IOF), to break down the expectation. The stream continued in this study is displayed in Fig 2.4. Xn and On are the information and the result designs, and the noticed result is the genuine qualities.





In the proposed demonstrating, the IOF capability works after blunder computation, and just the backpropagation will begin that can refresh the loads of the grids and the cell conditions of the LSTM cell. The IOF capability lessens the blunder and meets quick contingent on the backpropagation utilized. The algorithmic portrayal of IOF is given beneath.

A better advancement capability calculation is given in Algorithm 1. The calculation rehashes until θ t isn't joined. In sync 3, gt is the ongoing angle and m is the rotting mean over the past updates. Stage 3 permits the model to move quicker along aspects where the update is reliably increasingly small along violent aspects where the update is altogether wavering. β 1mt-1 and β 2vt-1 in sync 4 and 5 don't rely upon the ongoing slope yet gives greater by refreshing the boundaries with the force step prior to figuring the angle. In stages 6 and 7, the denominator $1 - \beta$ t1, $1 - \beta$ t2 revises the predisposition, which assists with keeping on taking a

different path in any event, while thelearning rate has tempered essentially close to the furthest limit of the preparation.

Algorithm 1: IOF

α: step Size				
η: Learning rate				
$\beta_1, \beta_2 \in [0,1]$: Exponential Decay rate to the moment estimation				
1. while θ_t is not joined, repeat				
2. $t < -t + 1$				
3. $g_t \leftarrow \nabla_{\theta} f_t(\theta_{t-1})$				
4. $m_t \leftarrow \log(\beta_1 m_{t-1} + (1 - \beta_1)g_t)$				
5. $v_t \leftarrow \log(\beta_2 v_{t-1} + (1 - \beta_2)g2tgt2)$				
6. $m_t \leftarrow m_t / (1 - \beta t 1 1 1)$				
7. $m_t \leftarrow v_t/(1 - \beta t 2 \textcircled{2} t)$				
8. $\theta_t \leftarrow \theta_{t-1} - \alpha m_t / (\vartheta\sqrt{t} \diamondsuit t + \varepsilon)$				
end				
return θ_t				

III. RESULTS

TheEnd-productwillgetcreatedinlightofthegeneralgroupingandexpectation.Theexhibitionofthisproposedapproachisassessedutilizingafewestimateslike,

3.1 Accuracy

Exactnessofclassifieralludestothecapacity of classifier. It predicts the classmarkaccuratelyand theexactnessoftheinformation.

$$AC = \frac{TP + TN}{TP + TN + FP + FN}$$

3.2

Precision

Accuracy is characterized as the quantity of genuine up-sides partitioned by the quantity of genuine up-sides in addition to the quantity of misleading up-sides.

$$Precision = \frac{TP}{TP + FP}$$

3.3 Recall

Reviewisthequantityofrightoutcomes separated by the quantity of results that ought to have been returned. In two fold order, review is called awareness. It very well may be seen as the likelihood that an important record is recovered by the question.

 $\text{Recall} = \frac{TP}{TP + FN}$

3.3 F-Measure

Fmeasure(F1scoreorFscore)isaproportion of a test's exactnessand ischaracterized as the weighted consonantmean of the accuracy and review of thetest.

 $\mathbf{F}\text{-measure} = \frac{2TP}{2TP + FP + FN}\mathbf{m}$

IV. CONCLUSION

ThedevelopmentofDRLhasraisedtheconfidence and the fortitude of mental thecomputerized reasoning calculations and rouses to propose a clever harvesty ield forecast framework. The outcomes saw from the accuracy and proficiency testsoutline the viability and adaptability of the proposedProfoundIntermittentQ-Organizationforyieldexpectation.Bybuildingayieldexpectationclimate, the proposed technique cropyieldexpectationmodels. Thus the proposed approach makesit gives a view of executingamoresummedupmodelforyieldexpectation.Bethatasitmay,theRNNbased DRL can make the slopes detonate orvanish on the off chance that the time seriesisalotoflonger.

V. FUTURE SCOPE

It has a vast extension in future and can be actualized and interfaced with a flexible and multi-skilled application. The farmers need to be educated and hence, will get a clear information regarding best crop yield on their mobiles. With this, even if the rancher is at home, the work can be managed at that particular instant of time, without facing any kind of loss ahead. The progress

in the agribusiness field will be extremely appreciable which will further result in helping the farmers in production of crops.

References:

[1] S. Li, S. Peng, W. Chen, and X. Lu, "INCOME: Practical land monitoring in precision agriculture with sensor networks" Comput. Commun., vol. 36, no. 4, pp. 459–467, Feb. 2013.

[2] A. D. Jones, F. M. Ngure, G. Pelto, and S. L. Young, "What are we assessing when we measure food security? A compendiumand review of current metrics" Adv. Nutrition, vol. 4, no. 5, pp. 481–505, 2013.

[3] G. E. O. Ogutu, W. H. P. Franssen, I. Supit, P. Omondi, and R. W. Hutjes, "Probabilistic maize yield prediction over East Africa using dynamic ensemble seasonal climate forecasts" Agricult. Forest Meteorol., vols. 250–251, pp. 243–261, Mar. 2018.

[4] M. E. Holzman, F. Carmona, R. Rivas, and R. Niclòs, "Early assessment of crop yield from remotely sensed water stress and solar radiation data" ISPRS J. Photogramm. Remote Sens., vol. 145, pp. 297–308, Nov. 2018.

[5] A. Singh, B. Ganapathysubramanian, A. K. Singh, and S. Sarkar, "Machine learning for high-throughput stress phenotyping in plants" Trends Plant Sci., vol. 21, no. 2, pp. 110–124, 2016.

[6] R. Whetton, Y. Zhao, S. Shaddad, and A. M. Mouazen, "Nonlinear parametric modelling to study how soil properties affect crop yields and NDVI" Comput.Electron.Agricult., vol. 138, pp. 127–136, Jun. 2017.

[7] Y. Dash, S. K. Mishra, and B. K. Panigrahi, "Rainfall prediction for the Kerala state of India using artificial intelligence approaches" Comput. Elect. Eng., vol. 70, pp. 66–73, Aug. 2018.

[8] W. Wieder, S. Shoop, L. Barna, T. Franz, and C. Finkenbiner, "Comparison of soil strength measurements of agricultural soils in Nebraska" J. Terramech., vol. 77, pp. 31–48, Jun. 2018.

[9] Y. Cai, K. Guan, J. Peng, S. Wang, C. Seifert, B. Wardlow, and Z. Li, "A high-performance and in-season classification system of field-level crop types using time-series Landsat data and a machine learning approach" Remote Sens. Environ., vol. 210, pp. 35–47, Jun. 2018.

[10] X. E. Pantazi, D. Moshou, T. Alexandridis, R. L. Whetton, and A. M. Mouazen, "Wheat yield prediction using machine learning and advanced sensing techniques," Comput. Electron.Agricult., vol. 121, pp. 57–65, Feb. 2016.